



اختبار الإمارات القياساي The Emirates Standardized Test



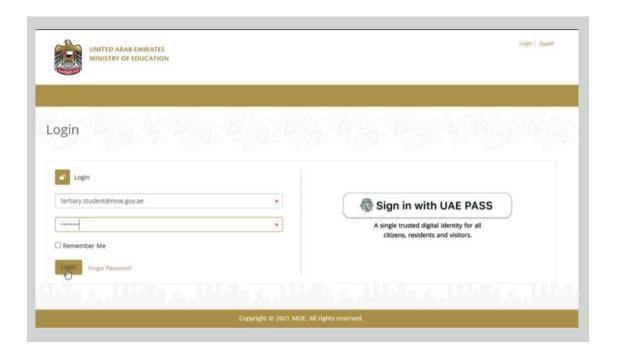
## **Grade 12 Manual**

**Candidates** 

**=** 1

Login with your email and password through the link:

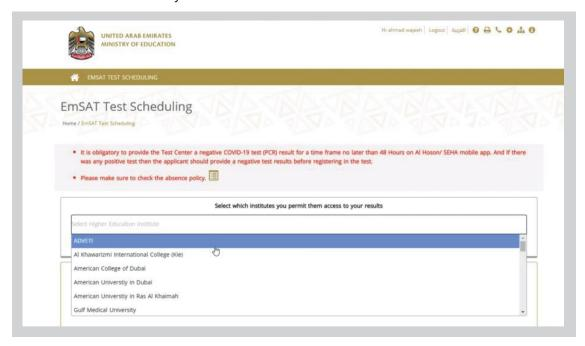
## https://emsat.moe.gov.ae/emsatregistration





This is your **Dashboard** page; make sure you read "Terms and conditions" list to avoid any ambiguity.

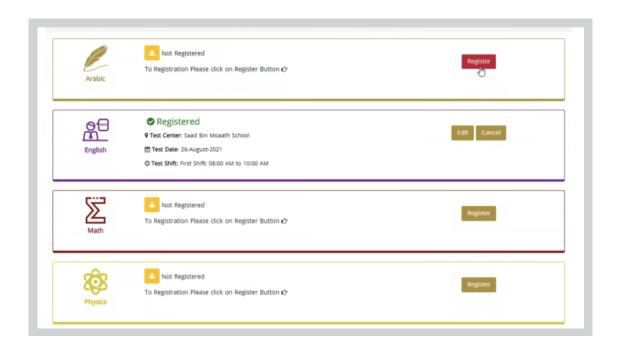
- In this drop down menu, you have the option to permit **three** selected institutions to view your results.





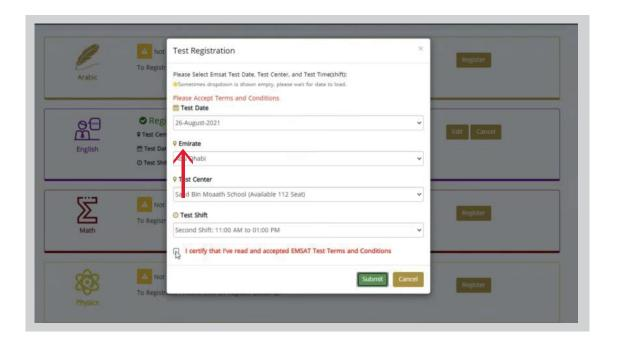


You will have the opportunity to register for any available subject.



**-2.2** 

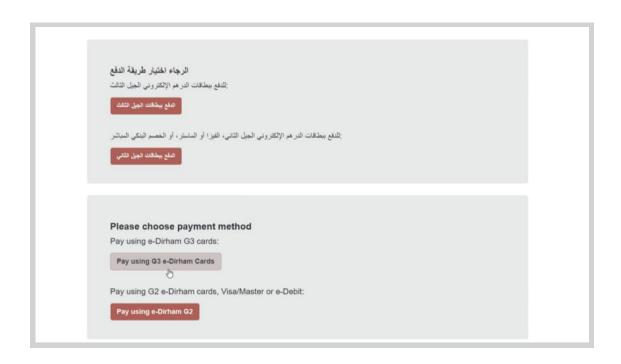
After selecting all required information, you must read and check the box of terms and conditions to proceed with your booking.





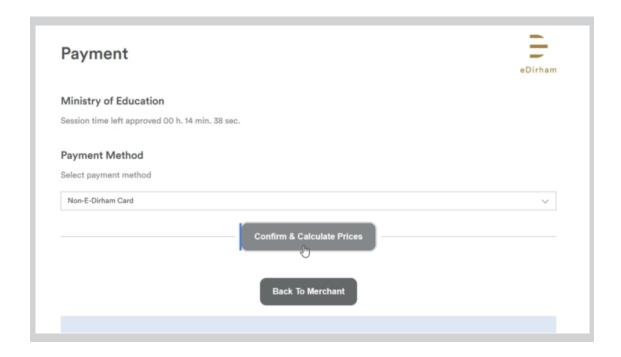
**-** 3

After submitting and confirming your booking, the page will automatically take you to the payment gateway; click "Pay using G3 e-Dirham Cards".



**-3.1** 

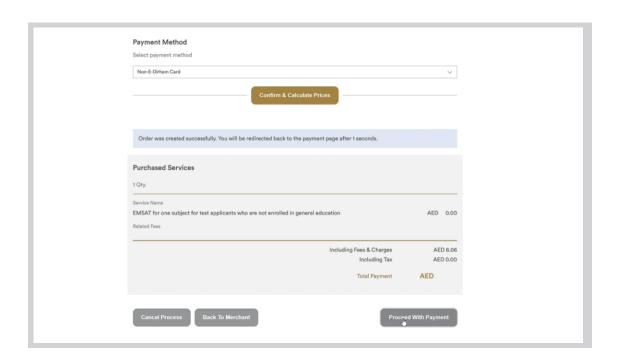
Select "Non-E-Dirham Card", then confirm.





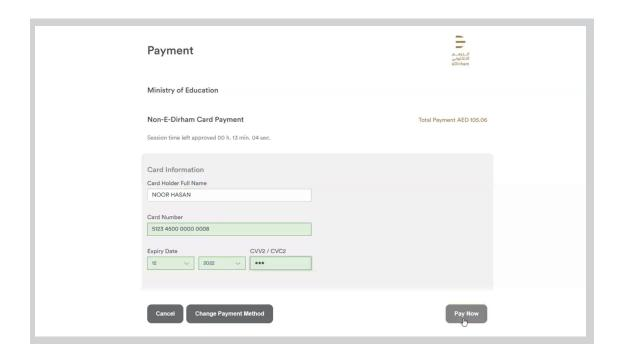
**-3.2** 

Once confirmed, you will be able to see the detailed purchased service, click "Proceed with Payment".



**-3.3** 

Fill in your card details, then click "Pay now". On the next page, you only need to click "Submit".







By that, you have successfully confirmed your booking.

ACS Emulator  Merchant Name: Ministry of Education Merchant URL: https://www.moe.gov.ae Amount: AED 105.06 Date: 2021 105.06 Date: 2021 105.06 Card Epily: 2172 Authentication Result: (TY Authendication Successful Split Pales:: Custom CCN:: Custom CCN:: Submill Submill	

Payment	eDirham
Ministry of Education	
Payment of AED 105.06 has been completed Successful transaction  You will be redirected back to the merchant page 3 s  Back to Gerchant Page	

